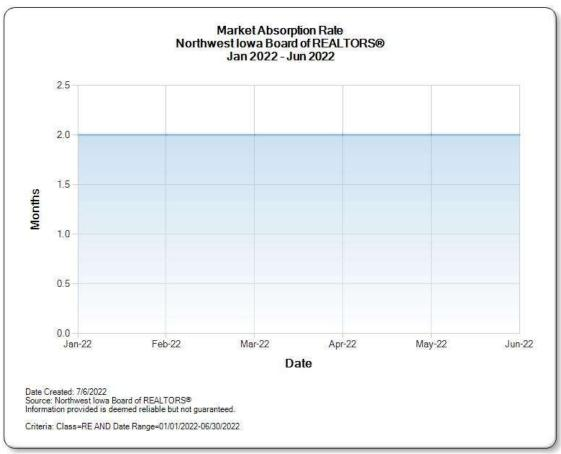
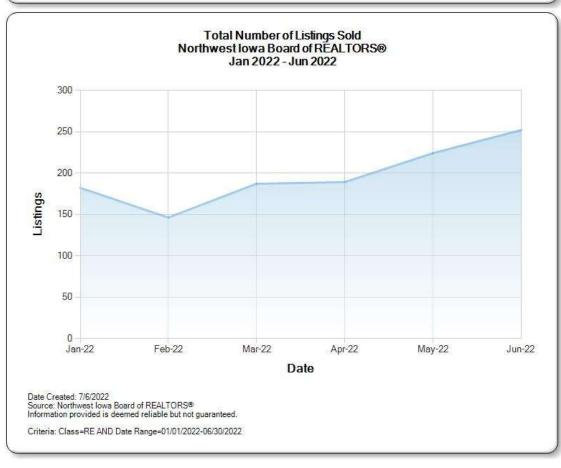
## **NWIA Home Sales Report Residential Sales June, 2022**

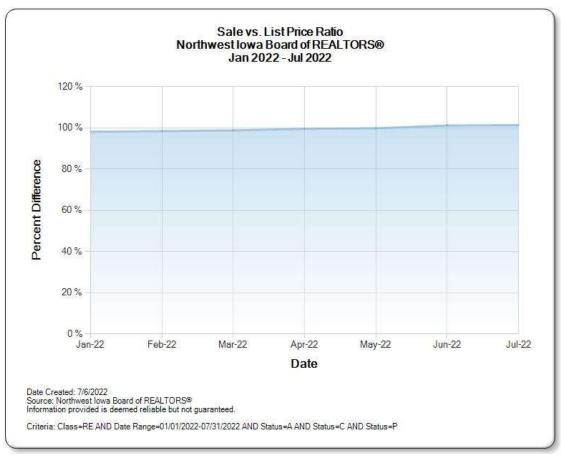


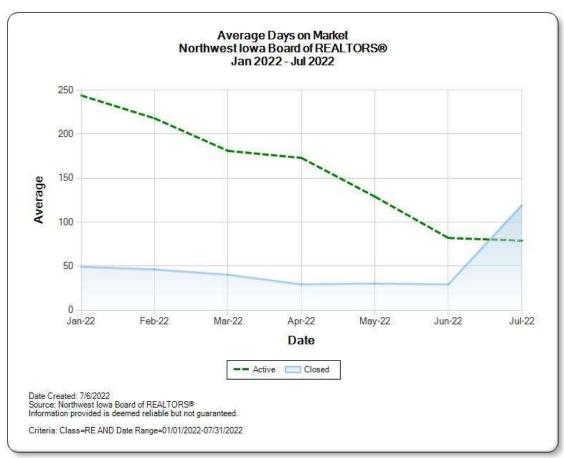
	June 2022	June 2021	YTD 2022	YTD 2021
Active listing	322	290	1512	1676
count				
Average list	\$339,880	\$341,239		
price current				
actives				
Number sold	235	333	1173	1417
Sold volume	\$58,931,770	\$75,068,347	\$248,020,386	\$270,399,042
Average sale	\$250,773	\$225,430	\$219,223	\$198,552
price for sold				
properties				
Average list	\$243,297	\$224,001	\$220,399	\$201,698
price for sold				
properties				
Avg DOM for	20	38	28	43
sold				
properties				

Data includes all residential properties in the NWIA MLS, which includes 13 counties. Data included in these reports are deemed reliable, but are not guaranteed. Copyright Northwest Iowa Regional Board of REALTORS MLS, 2022. All rights reserved.









Data includes all residential properties in the NWIA MLS, which includes 13 counties. Data included in these reports are deemed reliable, but are not guaranteed.